



WFIRST Science Definition Team and Project Interim Report Presentation to the Astrophysics Sub-Committee

James GreenSDT Co-ChairPaul SchechterSDT Co-Chair

Neil Gehrels Kevin Grady Study Scientist Study Manager

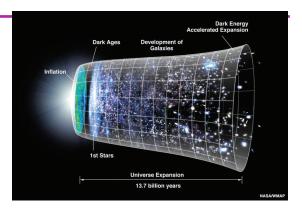
* These viewgraphs should not be read as a substitute for the full report.

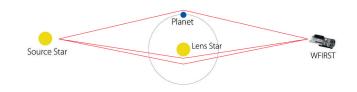



WFIRST Summary



- WFIRST is the highest ranked large space mission in NWNH, and plans to:
- complete the statistical census of Galactic planetary systems using microlensing
- determine the nature of the dark energy that is driving the current accelerating expansion of the universe
- survey the NIR sky for the community
- ✤Earth-Sun L2 orbit, 5 year lifetime, 10 year goal
- The current Interim Design Reference Mission has
- 1.3 m unobstructed telescope
- NIR instrument with ~36 HgCdTe detectors
- >10,000 deg² 5-sigma NIR survey at mag AB=25
- ✤The time is ripe for WFIRST:
- Space-qualified large format HgCdTe detectors are US developed technology and flight ready









SDT Charter



"The SDT is to provide science requirements, investigation approaches, key mission parameters, and any other scientific studies needed to support the definition of an optimized space mission concept satisfying the goals of the WFIRST mission as outlined by the Astro2010 Decadal Survey."

"In particular, the SDT report should present assessments about how best to proceed with the WFIRST mission, covering the cases that the Euclid mission, in its current or modified form, proceeds to flight development, or that ESA does not choose Euclid in the near future."





1) Complete the statistical census of planetary systems in the Galaxy, from habitable Earth-mass planets to free floating planets, including analogs to all of the planets in our Solar System except Mercury.

2) Determine the expansion history of the Universe and its growth of structure in order to test explanations of its apparent accelerating expansion including Dark Energy and possible modifications to Einstein's gravity.

3) Produce a deep map of the sky at NIR wavelengths, enabling new and fundamental discoveries ranging from mapping the Galactic plane to probing the reionization epoch by finding bright quasars at z>10.



SDT Findings #1



WFIRST should include all of the science objectives and utilize all of the techniques outlined in the NWNH recommendations:

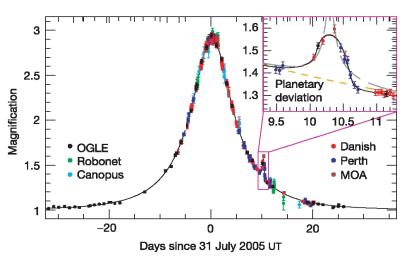
- A: Baryon Acoustic Oscillation (BAO) Galaxy Redshift Survey
- B: Exoplanet (ExP) Microlensing Survey
- C: Supernova SNe-la Survey
- D: Weak Lensing (WL) Galaxy Shape Survey
- E: Near Infrared Sky Survey w/Survey of the Galactic plane
- F: Guest Investigator Program
- G: Redshift Space Distortions, or RSD, acquired in parallel with BAO for free

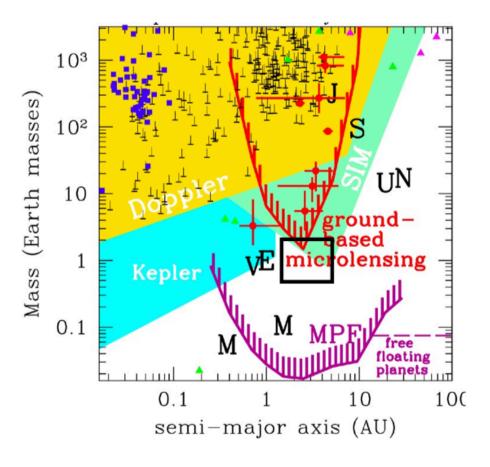
The WFIRST IDRM is compliant with the NWNH recommendation for groundbreaking observations in Dark Energy, Exoplanet and NIR sky surveys





- Monitor Galactic bulge in NIR
- Detect microlensing events of background stars by foreground stars + planets
- Also detects free-floating planets
- Complementary to transit techniques (such as Kepler)









- Planet detection to 0.1 Earth mass (M_{Earth})
- Detects ≥ 30 free floating planets of 1 M_{Earth} in a 500 day survey*
- Detects ≥ 125 planets of M_{Earth} (in 2 year orbits) in a 500 day survey*
- Detects ≥ 25 habitable zone† planets (0.5 to 10 M_{Earth}) in a 500 day survey *
- * Assuming one such planet per star; "500 day surveys" are concurrent
- + 0.72-2.0 AU, scaling with the square root of host star luminosity

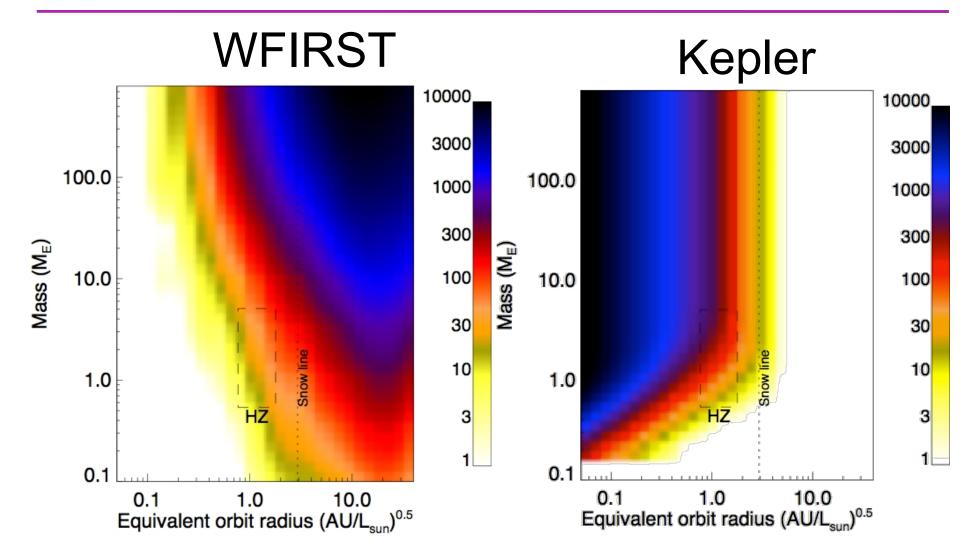
Data Set Rqts include:

✓ Observe ≥ 2 square degrees in the Galactic Bulge at ≤ 15 minute sampling cadence;

- ✓Minimum continuous monitoring time span: ~60 days;
- ✓ Separation of ≥4 years between first and last observing seasons.







Figures from B. MacIntosh of the ExoPlanet Task Force



Dark Energy Techniques



 Three most promising techniques each provide different physical observables and unique information:

Baryon Acoustic Oscillation (BAO)

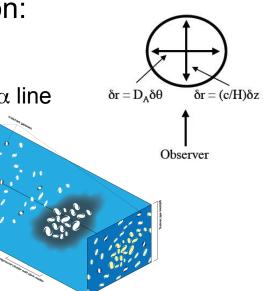
- Emission line galaxies positioned in 3D using strong $\text{H}\alpha$ line
- Spectroscopic redshift survey in NIR

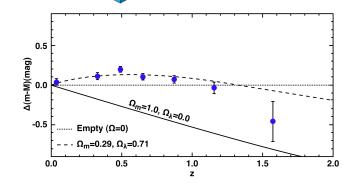
Weak Lensing (WL)

- Precision shape measurement of galaxy shap
- Photo-z redshifts

Type la Supernovae (SNe)

- Type Ia supernovae detected into NIR
- Redshift Space Distortions (RSD)
 - Distortions in Hubble flow
 - Galaxy redshifts from BAO survey can give growth of structure info







Dark Energy Survey Capabilities

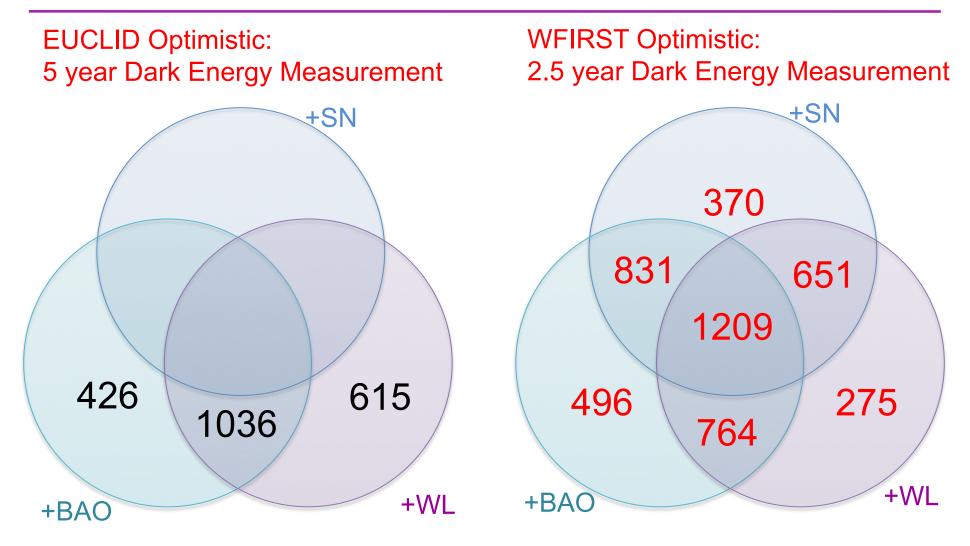


- BAO/RSD: ... "WIDE" survey mode
 - 11,000 deg²/dedicated year
 - Redshift errors $\sigma_z \le 0.001(1+z)$, over redshift range $0.7 \le z \le 2$
- Weak Lensing: ... "DEEP" survey mode
 - 2700 deg²/dedicated year
 - Effective galaxy density \geq 30/amin², shapes resolved plus photo-zs
- SNe-la Survey:
 - >100 SN per ∆z= 0.1 bin for most bins 0.4 < z < 1.2, per dedicated 6 months
 - Redshift error $\sigma_z \le 0.005$ per supernova



Comparison with EUCLID (DETF FoM)









- Identify \geq 100 quasars at redshift *z*>7
- Obtain broad-band NIR spectral energy distributions of ≥1e9 galaxies at z>1 to extend studies of galaxy formation and evolution
- Map the structure of the Galaxy using red giant clump stars as tracers

Data Set Rqts include:

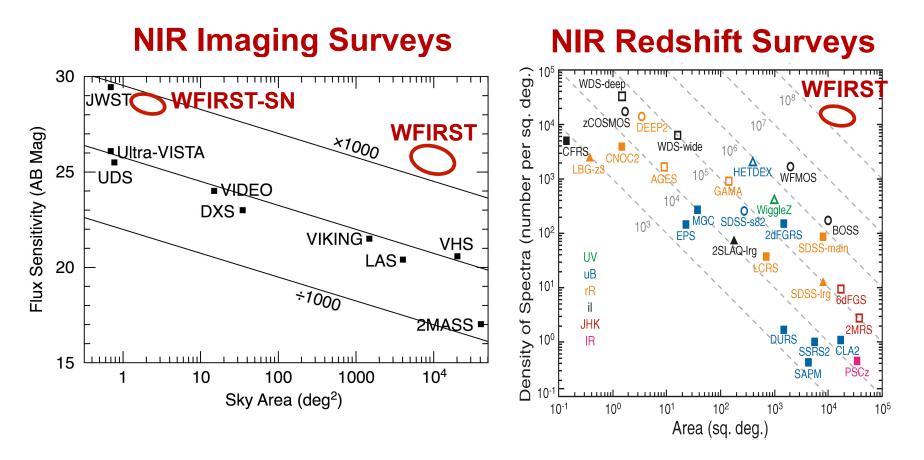
✓ High Latitude data from Imager and Spectrometer channels during BAO/RSD and WL Surveys;
 Image 2500 deg² in 3 NIR filters to mag AB=25 at S/N=5
 ✓ Galactic Plane Survey (~0.5 yr, per EOS Panel);
 Image 1500 deg² of the Galactic Plane in 3 NIR filters

✓ Guest Investigator observations (~1 yr, per EOS Panel) will supplement



WFIRST NIR Surveys





WFIRST provides a factor of 100 improvement in IR surveys



Guest Investigator (GI) Studies with WFIRST



WFIRST will be a unique platform for a broad range of astrophysical studies. The NWHM report strawman schedule allocates ~1 yr of the baseline 5 yr mission for competed Guest Investigator (GI) programs. Examples of potential such programs include:

- (time domain) surveys of the outer Solar System (Kuiper belt)
- follow-up of exoplanet transits (imaging and spectroscopic)
- wide-field (time domain) imaging of Galactic globular and open clusters
- deep imaging of Galactic supernova remnants
- transient surveys
- GI studies of galaxies in the nearby volume
- wedding cake galaxy evolution surveys (e.g., GI programs would fill in layers of the wedding cake missed by the dark energy surveys; imaging and spectroscopic)
- deep studies of massive, high-redshift galaxy clusters
- clustering of z>7 Lyman-alpha emitters
- environments of z~10 quasars



Science Return



Mission Performance: EOS Panel vs WFIRST IDRM

Science Investigation	EOS Panel Report	WFIRST IDRM		
WL Survey	4000 deg ²	2700 deg ² /yr		
BAO Survey	8000 deg ²	11,000 deg²/yr		
SNe	Not Mentioned	1200 SNe per 6 months		
Exoplanet Microlensing	500 total days	500 total days		
Galactic Plane Survey	0.5 yr GP Survey	0.5 yr GP Survey		
Guest Investigators	1 year GI observations	1 year GI observations		

Dark Energy Performance: NWNH Main Report vs WFIRST IDRM

DE Technique	NWNH Main Report	WFIRST IDRM 5 yr mission	WFIRST IDRM 5 yr Dark Energy*	
WL Galaxy Shapes	2 billion	300 million (1 yr)	600 million (2 yr)	
BAO Galaxy Redshifts	200 million	60 million (1 yr)	120 million (2 yr)	
Supernova SNe-la	2000	1200 (1/2 yr)	2400 (1 yr)	





- WFIRST meets or comes close to meeting the time allocations and sky coverages given in the EOS Panel Report.
- For Dark Energy, WFIRST has fewer galaxies surveyed and SNe monitored than called for in the NWNH Main Report. The NWNH numbers were taken from the JDEM-IDECS RFI with 5 years of Dark Energy observations and were never (particularly the numbers of galaxies) feasible for WFIRST or JDEM-Omega (even with 5 years of DE).
- Still, the WFIRST IDRM has excellent performance compared to overall NWNH objectives as reviewed by the SDT. The FoM numbers are good for all science areas.





How would WFIRST change if Euclid is selected?

- Due to the importance of the scientific questions and need for verification of the results, WFIRST should proceed with all of its observational capabilities intact regardless of the ESA decision on Euclid.
- WFIRST has superior design for BAO (fixed prism) and WL (unobscured telescope) and has unique coverage of SNe and Exoplanet microlensing.
- The actual *observation program* would likely be altered in light of Euclid's selection or in response to any Euclid results prior to WFIRST's launch.





Should NASA and ESA decide to pursue a joint mission or program, all of the scientific approaches and broad objectives currently included in WFIRST must be included in the joint mission or program.



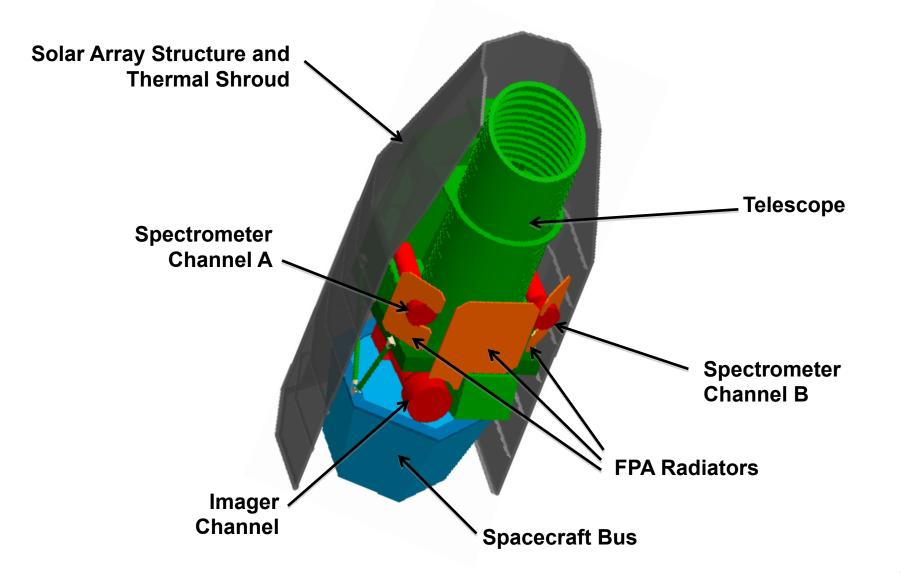


- IDRM design/analysis cycle underway and continuing into FY12.
- Re-assessment of Euclid when Red Book is published.
- Assessment of collaboration opportunities with ESA once the status of Euclid is clarified in October 2011.
- Study of technical feasibility and scientific trades of increasing maximum wavelength beyond 2 microns.
- Study of technical feasibility and scientific trades of substituting a slit spectrometer or IFU for SN spectroscopy (instead of the slitless prism w/supporting instrumentation).



WFIRST IDRM Observatory Layout









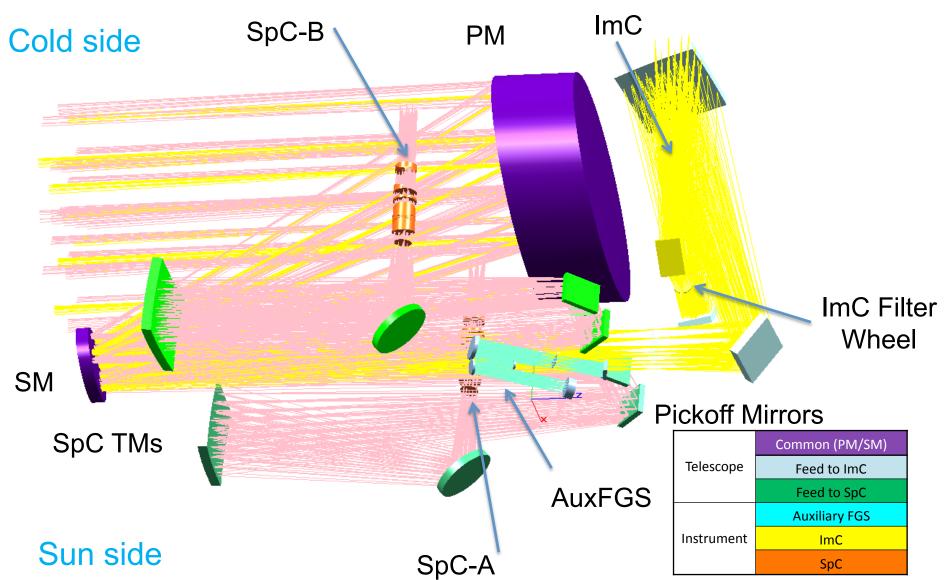
WFIRST IDRM vs JDEM-Omega

- 1.3m unobscured telescope vs 1.5m obscured for JDEM-Omega. Better imaging performance. Faster integration times. Comparable cost.
- 4 detectors moved from Spectrometer to Imager, and Spectrometer pixel scale increased.
 Increased sky coverage for Imager while keeping Spectrometer sky coverage constant.
- Larger Field of Regard (range of pitch angles off the sun) Increased sky availability to meet Exoplanet Galactic Bulge field monitoring requirements in tandem with SNe field monitoring
- Focal designs for ImC/SpC vs afocal SpC design for JDEM-Omega Allowed removal of large, complex 4 asphere collimator feed to SpC



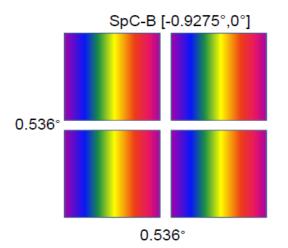
IDRM Payload Optics – Ray trace

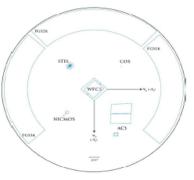






Moon (average size seen from Earth)

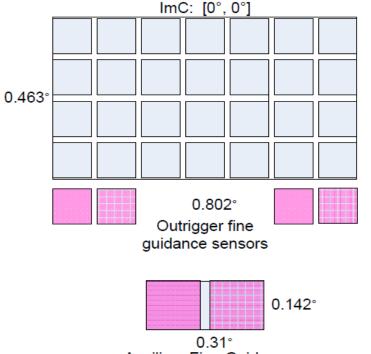




Channel field layout for WFIRST IDRM

The Fields of view of the imaging channel (ImC), spectroscopy channels (SpCs), and guiding modes (FGS) are shown to scale with the Moon, HST, and JWST. Each square is a 4Mpix vis-NIR sensor chip assembly (SCA)

ImC: 7x4 @ 0.18"/p; SpC 2(2x2)@0.45"/p [xfield center, yfield center, degrees]



Auxiliary Fine Guidance System: 2@0.25"/p [0°, -0.6°]



SpC-A [0.9275°,0°] 0.536° 0.536° 0.536°

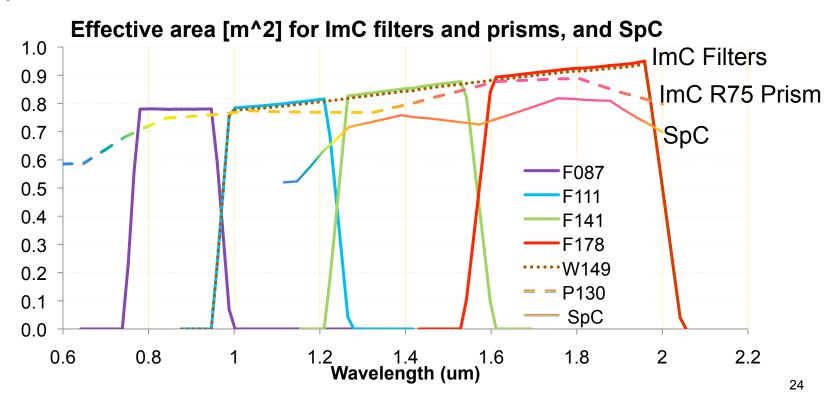


Throughput



 Plot shows effective areas for each instrument configuration: Each of 2 identical Spectrometer channels (SpCs), and each element in the Imager filter wheel, per filter table below.

<u>name</u>	<u>min</u>	<u>max</u>	<u>center</u>	type
F087	0.760	0.970	0.865	ImC filter
F111	0.970	1.240	1.105	ImC filter
F141	1.240	1.570	1.405	ImC filter
F178	1.570	2.000	1.785	ImC filter
W 149	0.970	2.000	1.485	ImC filter
P130	0.6	2	1.3	R75 ImC prism
SpC	1.114	2	1.557	R200 SpC prism







- Substantiate that the IDRM can achieve the science objectives mandated by NWNH.
- Trace WFIRST's Science Objectives to a set of derived Survey and Data Set requirements, and flow these down to a responsive Interim Observatory Design and Ops Concept
- IDRM is an Interim Reference Design
 - Design implementation is not prescriptive and is preliminary
 - Multiple designs can meet the science requirements

WHRST Science Objectives: 11 Complete the statistical encount of grandary system in the Galaxy, from habitable Earth-mass glanets to the efficiency of the lunverse and the grandh and the statistical encount of the supervise material system except Mercury. 2) Determine the expansion history of the lunverse and the grandh of statistical encount of the grands in the grandh in the statistical encount of the grands in the grandh in the statistical encount of the grand model distators to find find grands in the statistical encount of the grand model distators to find find grands in the statistical encount of the statistical en	
 c) definition to all of the planets in our Solar System except Mercury. c) Definition the expansion history of the Unkerse and the gravity of attracture so as to test explanations of its apparent acceleratin to all or proteing the reconstration open by identifying quasars at 2×10. WFIRST Survey Capability Rots WFIRST Survey Capability Rots WFIRST Survey Capability Rots Monte Case Marco and a set and a set	
Constrained the expansion history of the Universe and its growth of the durature to as to best explanations of its apparent acceleration using the constraints of the strain and model constraints of the straints of the	cluding analogs
Except and modifications to Einstein's gravity. Structure Capability Rest Except and Each Marketing Casars at 2+10. WFIRST Survey Capability Rest Except and Each Marketing Casars at 2+10. WFIRST Survey Capability Rest Except and Each Marketing Casars at 2+10. WFIRST Survey Capability Rest Except and Each Marketing Casars at 2+10. WFIRST Survey Capability Rest Except and Each Marketing Casars at 2+10. WFIRST Data Set Rgts WFIRST Casars at 2+10. WFIRST Casars	ng expansion in-
proting the ruinization exports by identifying quasars at 2+10. WFIRST Survey Capability Ret Explanation (SciP) Mardening Survey Explanation (SciP) Mardening Survey Control SciPC and SciPC at 2, 2 see double of the sciPC at 2, 2 see double control at 2 see double control	
 Explant (LSP) Marketmina Saver Part of the disclose capability 631 Explant (LSP) Marketmina Saver Part of the disclose capability 631 Part of the disclose capability 632 Part of the disclose capability 632 Part of the disclose capability 632 Part of the disclos	alactic plane to
 Observe 1: 2 space depres in the Cohole Bay, State and State Stat	ept Overview
 Other S - Space S	
 A control of the second second	rture
 and Stremmer due to the SNR sector sec	
 etca: 2: Statutistic scret priority liver results (0) 56 th (1), 10 of 20 of	
Mue, in a 50 day purp 4 Mue, in a 50 day	ns/axis ruction
Mue, in a 50 day purp 4 Mue, in a 50 day	<u>*</u>
 A serving assess A strate data start hornowsite A strate data start hornowsite A strate data strate hornowsite A strate strate strate strate hornowsite A strate strate strate strate hornowsite A strate strate strate hornowsite hornows	2 VA
11 0.72 20 AU, radius with the squares in constraints of the staff humonia with some of the s	BD) position in
Dark Energy Surveys BACKSCGskur bedräht Samzur 20 Alleger Grade State State 20 Alleger Grade State State State 20 Alleger Grade State State State 20 Alleger Grade State StateState	
Dark Energy Surveys Bolts Disks Galax Machini Survey Dark Energy Data Sets Bolts Disks Galax Machini Survey Bolts Disks Sets Bolts Disks Galax Machini Survey Bolts Disks Sets Bolts Disks Sets Bolts Disks Sets	um
BAOHSSCraham Hachhilt Samur BAOHSSCRAHAM HACHHILT SAMURA HACHHILT SAM	Ássy (FPA)
 Stochastic series provide prophrane provide provide provide provide provide provide provi	
 Silver prime (14 × mit). Silver p	nucal Ical length reducer
 addit comes, 22 2 4 vis 20 4 million of the second s	
 Model from or, 40,001(1-7), and the service line with 2.0 µm and the service line with	120K 450 mas/viv
Supervised Site Is array Supervised Is a grant and Site Is array Supervised Is array Site Is array Site Is array Supervised Is array Site Is array Supervised Is array Site	in the second
3 dispersion direction requerd, the mean direction > 000 Stella, source 3 dispersion direction requerd, the mean direction > 000 Stella, source 3 dispersion direction requerd, the mean direction > 000 Stella, source 3 dispersion	IS IN USE
 A construction of the second se	e Sun, 360' yaw
Construction of the second secon	rs for viewing near
Protection instrumentables in SLOB on planning time-span for an individual Plann	
photometric calarbains case the way - Mirrum monitoring time span for an individual will optimuly; and the one biol (gettranet); and (get up the biol (gettranet); and (gettranet); and (gettranet); and (gettranet); and (gettranet); and (gettranet); and (gettranet); and (gettranet); and (gettranet); and (gettranet); and (gettranet); and (gettranet); and (gettranet); and (ge	s to z = 1.2)
Detailmen module orar (from pictorovig), or 200 per Jacch 10 Uncest the orar solution 00.05 WL Calary Shape Sarvey WL Calary Shape Sarvey 20 Yo Gardia Y Carpon Sarvey 20 Yo Gardia Y Carpon Sarvey Efficiency part of the Sarvey Efficiency parts of the Sarvey Brock the Windows Sarvey Efficiency parts of the Sarvey ML Calard Adar, Efficiency Sarvey Efficiency parts of the Sarvey ML Calard Adar, Efficiency Sarvey Efficiency parts of the Sarvey ML Calard Adar, Efficiency Sarvey ML	edicated time) is
WL Getary Shapes Sarrow - Sittless prim range (P130) 6.6 Jun AU.3-75 - Tim To Au.31 (S.75 dag) (F11, F14, F171 (Dia)) - 2.7 (b) rag "by young park (Adap) (F15, F14, F171 (Dia)) - Sittless prim range (P130) 6.6 Jun AU.3-75 - Tim To Au.31 (S.75 dag) (F11, F14, F171 (Dia)) - 2.7 (b) rag "by young park (Adap) (F15, F14, F171 (Dia)) - Sittless prim range (F130) 6.5 Jun AU.3-75 - Tim To Au.31 (S.75 dag) (F11, F14, F171 (Dia)) - 6 (Dia) rag "by young park (Adap) (F15, F14, F171 (Dia)) - Sittless prim range (F130) 6.5 Jun AU.3-75 - Tim To Au.31 (S.75 dag) (F11, F14, F171 (Dia)) - 6 (Dia) rag "by young park (Adap) (F15, F14, F171 (Dia)) - Sittless prim range (F130) 6.5 Jun AU.3-75 - Tim To Au.31 (S.75 dag) (F11, F14, F171 (Dia)) - 6 (Dia) rag (S.75 dag) (F11, F14, F171 (Dia)) - Sittle Sittle F14, F14, F171 (Dia) - Sittle Sittle F14, F14, F171 (Dia) - 6 (Dia) rag (S.75 dag) (F11, F14, F171 (Dia)) - Sittle Sittle F14, F14, F171 (Dia) - Sittle Sittle F14, F14, F171 (Dia) - 6 (Dia) rag (Sittle Sittle Sittl	rs + prism
2.7/00 deg is y coverage and definition of a 1 state data definition	(a), P130 (1300 s)
 2.1/v0 dag wy Chenning bu nuive- cohort year in 2 PEPS Shavey model There in 2 PEPS Sh	
Effortive galaxy density ≥30/amin ² , shapes resolved give photo-zs Addition the start of the 4 th following ExP season (~1.8 yrs until the start of the 4 th following ExP season (~1.8 yrs)	ld monitoring
	c Bulge season
) cole (N and S
Photo-zerror distribution \$0.04(++) and one color filter, F111 fields not required) fields not required)	
error rate <2% ExP Survey (-2.04 dee? monitored every 15 min. 144	davs/vr)
Goal: The HL Galaxy Shape Strywy shall be PSF fectord moment (la+h) incent to availate PSF second moment (la+h) incent to availate The Shabit Bulge is observable for two 72-day sease The shaft reveal cables of the observing mo The shaft reveal cables of the observing mo the shaft (la+h) (la+h) (la+h) (la+h) (la+h) (la+h) (la+h) The shaft reveal cables of the observing mo the observable of the observa	ons each year des while exopla-
Shape Survey shall be taken in anance such that concurrent spec- trococopy also meets the System SFEED gdus 21/m as for filer Fi41. In a start result cancer up motor of SHs and be that concurrent spec- trococopy also meets the	with the field s required for
on_source_density_red- • 5 dthers req ² dfor shape/color bands • From Ground: 4 color filter bands =0,4 ≤ 3, ≤ • In each season 7 fields are revisited on a 15 min code exposures (filter W149) for light curve tracking except	nce, acquiring 88s for one visit every
Near Infrared Survey ~0.97µm 12 hours that uses filter F087 for color	recise differs
 Identify > 100 quasars at redshift Z > set containing > 100 000 relaxies ≤ man AB 23.7 "DEEP" Galaxy Shane + Galaxy Redshift Survey (-2) 	700 den ² /rr)
Extend studies of galaxy formation lated fields; redshift accuracy required is five to each other to meet BAO/ESD survey reli required	icat) by ~5° rela- ements
and evolution to 2 > 1 yr making sen- silve, wide-field images of the extra- galactic sky at near-infrared wave-	or the shape/color
langthe thematy abtaining broad-band Near Infrared Survey Data Set Rots	hape/color bands
Spectral array distributions of ∠ ref (TBC) galaxies at 2>1 Image ≥ 2500 deg² of high latitude sky in three SpC integrations are acquired simultaneously during in 	mC exposures,
Map the structure of the Miky Way (AB) - Take of the store have deen by complete the store have deen (monochased) -7 deg ² are completed each day (ground observation) -7 deg ² are completed each day (ground observation)	also required)
traces a robust Guest Investigator • Image ≥ 1500 deg ² of the Galactic plane in three	nts. Ground ob-
(Gi) program near-infrared filters servations of these fields are required, and locations are Have at least 10% of the mission lifetime available N and S hemisphere telescopes will be chosen	
to the community through peer-reviewed, open "WDE" Galaxy Redshift Survey (-11,000 deg?/yr, -30) deg²/day) 2 oppositely-
Barropasses (µm) competition SpC maps are acquired during 4 separate parses () dispersat maps are acquired acting as the parse acting as the parse acting as the parse acting as the parse are acquired acting as the parse acti	th of two SpCs)
F111 0.97 - 1.24 • The first passes are offset from each for the reg and first for each of the reg and first set of the reg and the reg and set of the reg and set	t two passes at an
F178 1 57 - 2 00	s vielding a total
W149 0.97 - 2.00 SpC exposure time of 1206s. But the rough-filed natu	re of the expo- over ~96% of the
	isphere texibility
P130 0.60-2.00 • < integration times are not consistent with nP=1 over	
re 1: WFIRST Requirements Flowdown Overview	

Lingmor v



WFIRST IDRM Schedule Estimate



				Cal	endar Year				
Task Name	12	2013	2014	2015	2016	2017	2018	2019	2020
	Q3 Q4	Q1 Q2 Q3 Q4			Q1 Q2 Q3 Q4			Q4 Q1 Q2 Q3 Q4	
		Ph A Ph	8	Ph C		Ph	n D) Ph E
WFIRST	KDP A	KDP B	KDP			KDP D			KDP E
	MC		♦ PDF		⇔ CDR	⇔ SIR	◇ ORR	∆ PER	⇔ FRR
Telescope				Telesco	:				
		Δ	Δ		Δ	Δ	<u>Δ</u>		
		SRR	PDR	0	DR	PER	PSR		
NIR Instrument				NIR Instru	ment				
		<u> </u>	Δ		Δ	- Δ	<u> </u>		
		SRR	PDR	C	DR	PER	PSR		
Payload I&T							Paylo	ad I&T	
Spacecraft Bus	_			Space	craft Bus				
					:				
		SRR	PDR	C	DR		PSR	1	
Observatory I&T								Obs Int Env T	LRD
Launch Services								ch Services △ △	
						A		DR CDR	
Ground Systems					Δ	Ground S			<u></u> ^
				<u></u>	PDR		R-1		R-L
					FUR		N•1		R•L

Funded Schedule Reserve



Summary



- WFIRST has broad science capabilities
 - The most pressing fields in astrophysics all require a near infrared survey capability. WFIRST can satisfy all of the observational requirements. Our biggest problem is dividing up the observing time: proof of its scientific viability
- WFIRST is technologically mature
 - We could start development as soon as funding is available
- WFIRST is cost effective
 - \$1.6B is a lot of money, but this cost estimate has been independently verified with the latest methodology and is credible
 - Given that WFIRST is the decadal #1 priority, and the broad science return in multiple areas, we believe that WFIRST is a bargain
- WFIRST can move astrophysics forward into new frontiers of knowledge, and do it in less than a decade