## WFIRST shedding light on the Milky Way

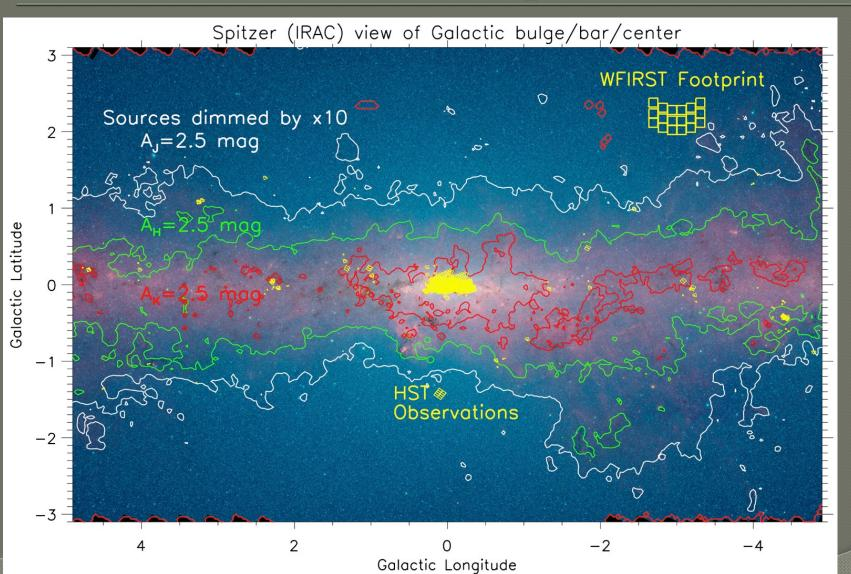
Sean J. Carey IPAC/Caltech-Spitzer with help from Bob Benjamin and Jason Kalirai

# Answers enabled from understanding Galactic structure

• Knowledge of galactic gravitation potential

- Distribution of dark matter
- Detailed potential measurements will inform understanding of other galaxies
- Global conditions influencing star formation

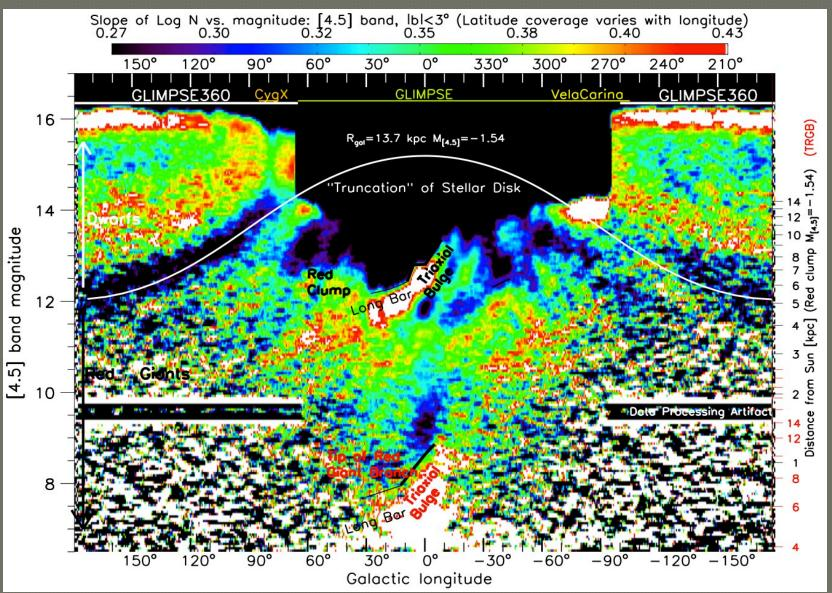
# Near-IR essential for Galactic plane studies



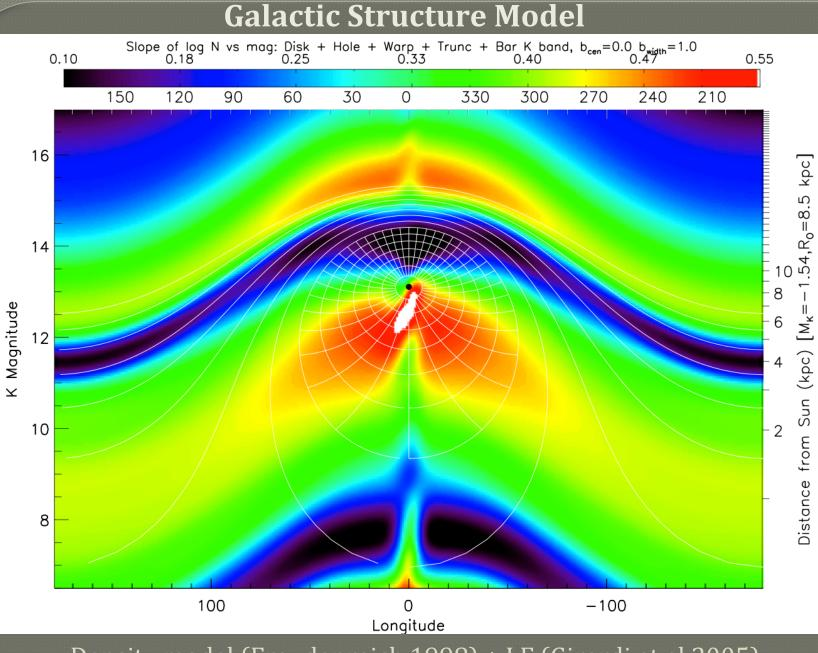
# Current understanding of Galactic structure

Model of Milky Way Galaxy by Robert Hurt, Bob Benjamin and a host of others

#### **Galactic Structure from Red Clump Giants**




Data and analysis (Benjamin 2012)



Density model (Freudenreich 1998) + LF (Girardi et al 2005)

# WFIRST can see through the Galactic Plane



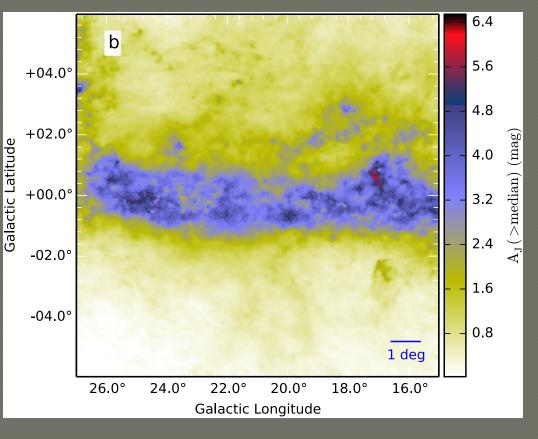
#### Low Latitude Survey with WFIRST

Some large swath of Galactic plane

- Most of the action is within  $|b| < 1^{\circ}$ ,  $|1| < 60^{\circ}$
- Nearby Star Forming Regions
- Will see the entire Galaxy at fantastic resolution
  - 0.11 arcsec = 1100 AU at 10 kpc
- Confusion limited observations of Galactic plane in days
- Measure Structure of Galaxy
- Examine Star Forming regions on large scales and in detail at same time
- Extinction mapping of Galaxy
- Evolved Stellar Populations
- Supernova Remnants, Dust Shells, Outflows, ....

### **Extinction Mapping**

- Color excess method, many variants using NIR J, H, K
- Resolution (~3 arcmin) and depth (A<sub>v</sub>~ 20) limited by depth of data (2MASS)
- WFIRST has potential to resolve molecular cloud cores (0.1 pc) throughout Galaxy



Juvela et al. (2015)

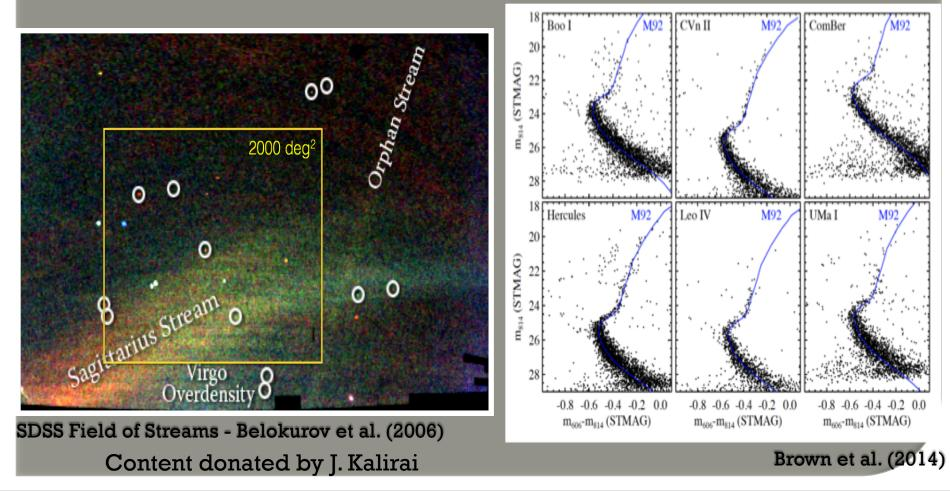
#### Wide Field Maps of the Milky Way Halo

#### **Substructure and Dwarf Galaxies**

Dramatically increase the contrast of Milky Way streams and UFDs enabling detection through the halo

- SDSS Field of Streams detects the faintest substructure to merely 1% of the MW Volume
- WFIRST HLS will enable structure detection throughout the full volume of the 2000 sq deg

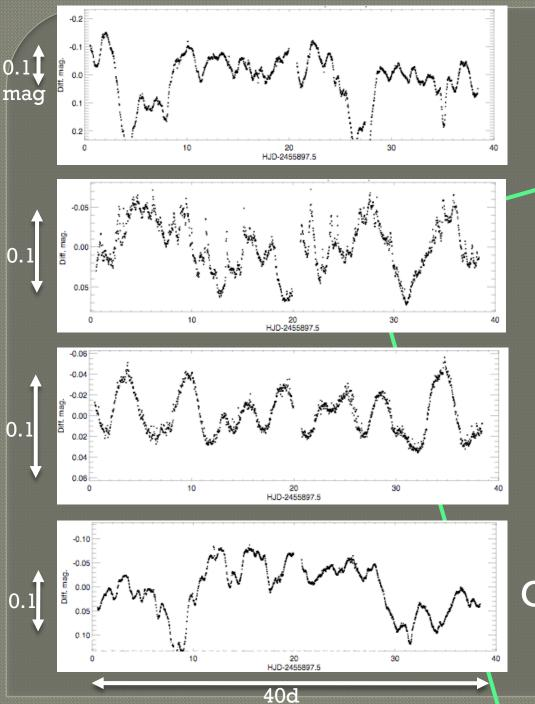
WFIRST is also the ideal tool to characterize the star formation histories of this pristine material




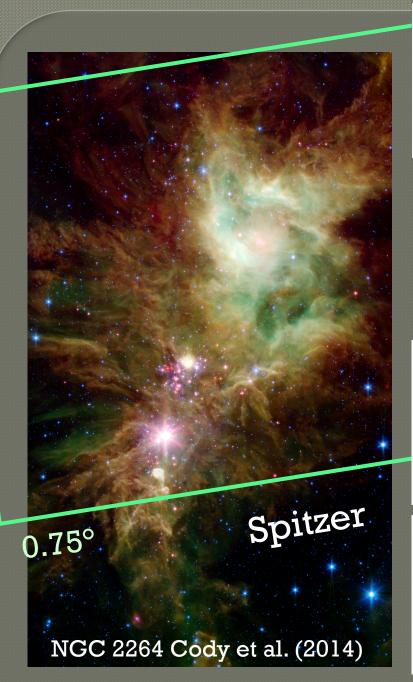
K.

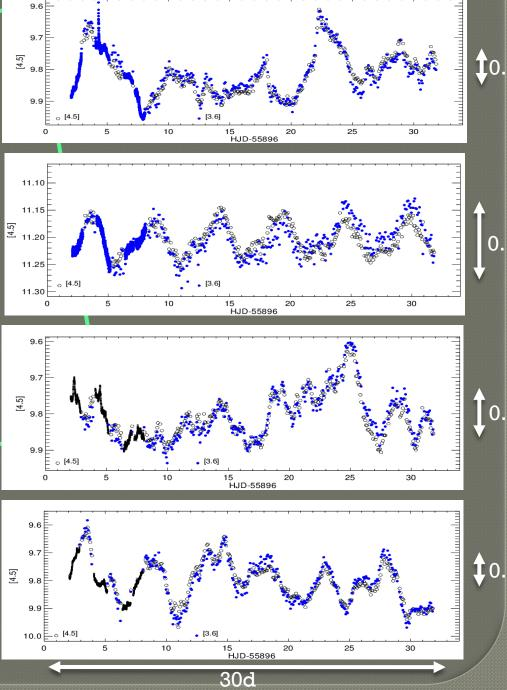
#### **Protostellar Variability**

- CoRoT, Spitzer, K2 monitoring of star forming regions have provided a wealth of high quality light curves in the visible and mid-IR
- WFIRST monitoring of star forming regions will provide considerably more information on accretion, disk structure and protostellar activity
- Trick will be being able to classify and model observed light curves

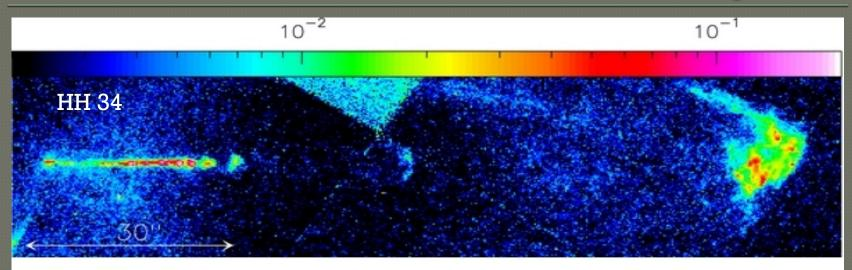








### Motion of HH Objects



- Time history of outflows for entire star forming regions
- Identification and proper motion measurement of distant HH objects using improved astrometry of WFIRST
- Would require early epoch

Raga et al. (2012)

#### Serenditpity of large surveys

**MIPSGAL** bubbles are one example Infrared dark clouds are an older example WFIRST will certainly increase our detailed understanding of the stellar content and evolution of the Milky Way



Montage courtesy of N. Flagey

#### Summary

- Lots of value in low
   latitude survey and
   extensions to high latitude
   surveys
  - Large areas can be mapped efficiently
- Serendipity and statistics are key
- Galactic science would benefit from both blue and red filters



# Advertisement – Spitzer Beyond DDT proposals

2000+ hours available in three DDT calls perfect for WFIRST precursor observations
28 February 2017
12 September 2017
10 April 2018

# Comparison with ground based surveys

